



US Onion & Garlic Crop Report

Vinayak Narain
Olam Spices & Vegetables Inc.





Presentation Outline

Dehydrated Onion

- Global Onion S&D
- Supply and Demand trends
- Outlook for 2011

Dehydrated Garlic

- US Garlic S&D
- Supply and Demand trends
- Outlook for 2011

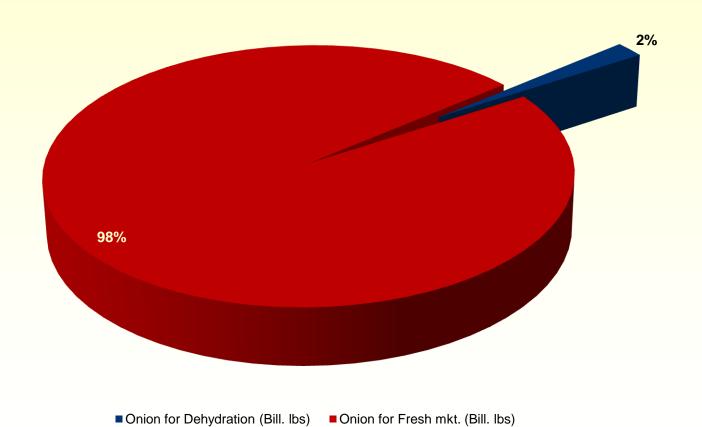


Dehydrated Onion



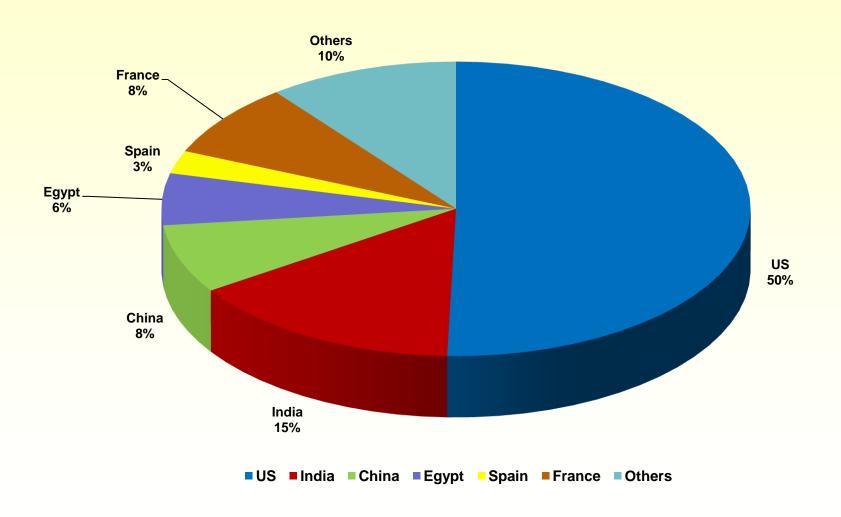
Dehy. onion in the Global marketplace

Global Fresh Onion Production Approx. 160 B. lbs





Global Dehy. Onion Supply





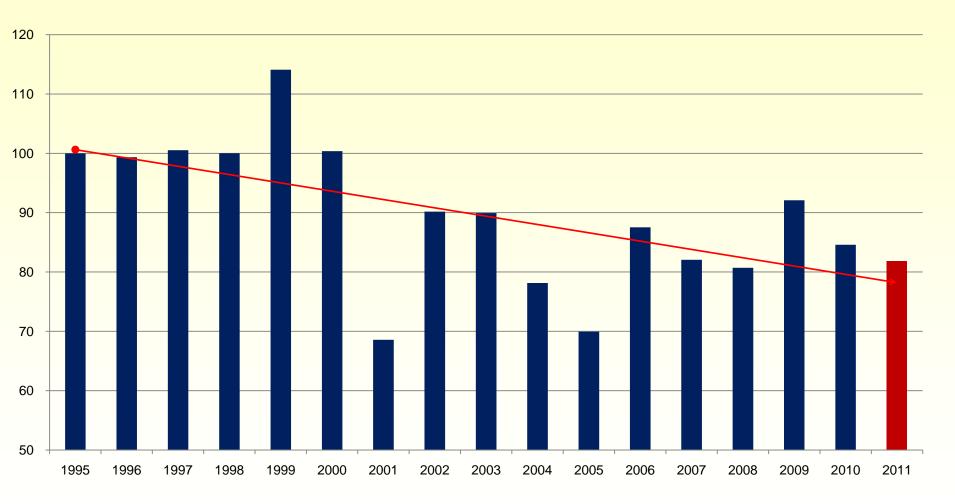
Global Onion Supply Trends

- Higher prices of competing crops
- Global water availability a growing problem
- Increased Govt. food security intervention
- Reduced global stock/usage ratio
- Bad weather undermines supply
 - Indian kharif onion crop 2010
- Political turmoil in Middle East
- Rising oil prices and fuel costs



GODAB US Onion Loads Inspected

Base year 1995 = 100





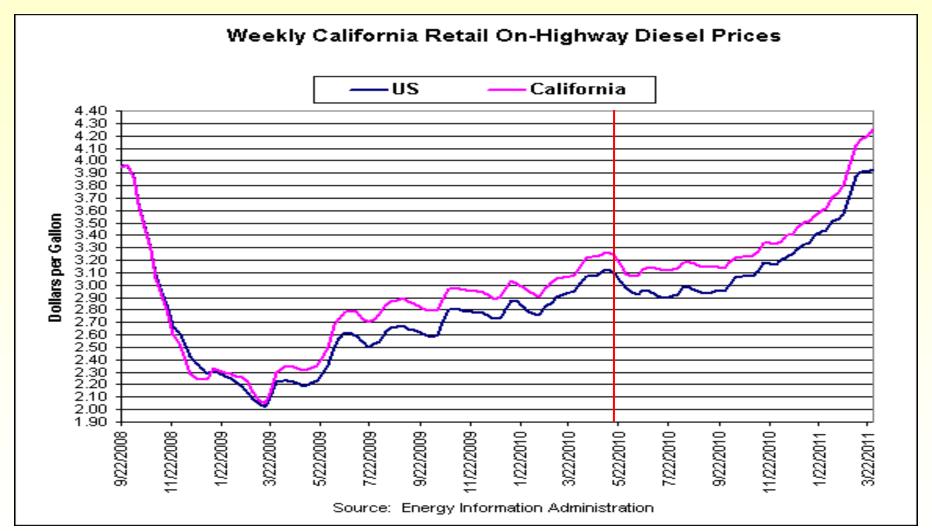
Wheat and Corn Prices



Source: CBOT



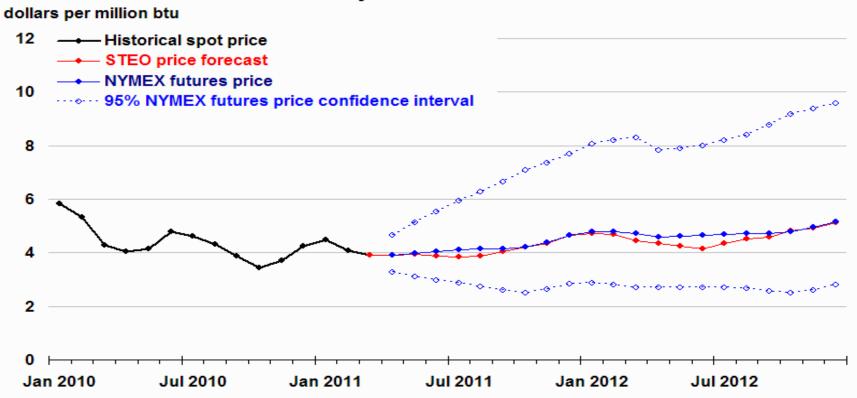
US Diesel Prices





US Natural Gas prices

Henry Hub Natural Gas Price



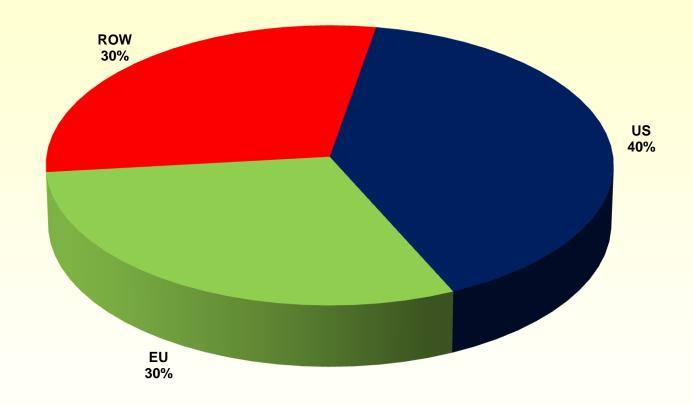
Note: Confidence interval derived from options market information for 5 trading days ending March 3, 2011 Intervals not calculated for months with sparse trading in "near-the-money" options contracts

Source: Short-Term Energy Outlook, March 2011





Global Dehy. Onion Demand





Global Onion Demand Trends

- Increased growth in snack and fast food segment primarily in emerging markets
- Heightened demand for food safety & traceability
- Surging global food inflation
 - Global food prices up 4% from Jan and 25% above YA
 - PPI-Food gains 3.7% (vs. YA) during Jan 2011
- Progressively weakening USD driving US exports
- Japanese demand affected by earthquake
- Australian floods drive dehy. demand

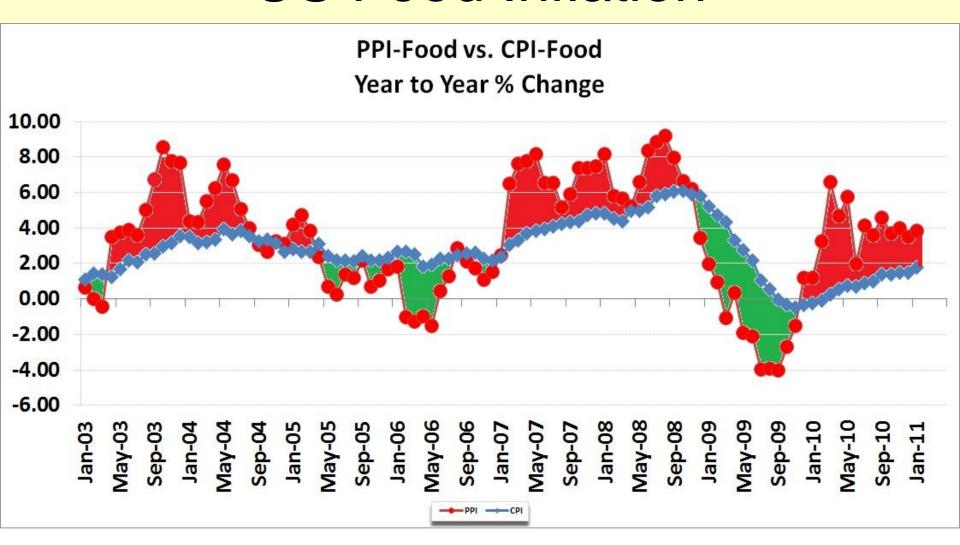


FAO Global Food Price Index





US Food Inflation





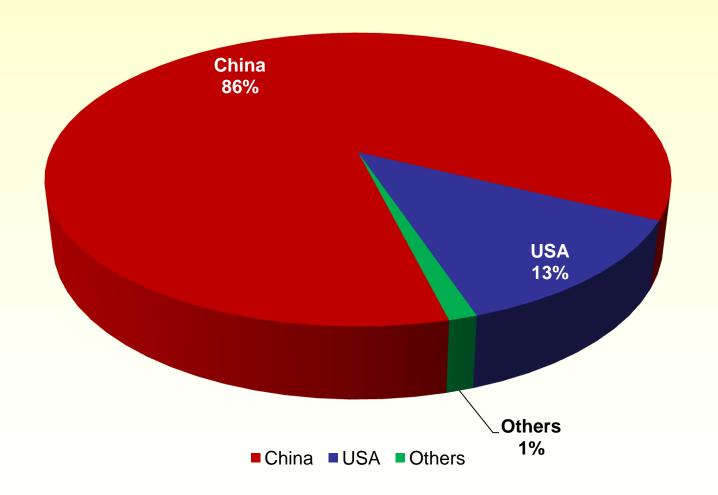
US Onion – Outlook for 2011

- Cold snap and heavy rains in CA could cause
 - Potential yield losses of 5-10%
 - chances of lower availability of LB/ XLB
- Reduced carry-in inventories could cause tightness in some fractions
- Current US inventories are not large enough to cover for supply shortages from other growing regions
- Inflationary pressure could be felt on prices

Dehydrated Garlic



Normalized Global Garlic supply (Approx. 400 M lbs)





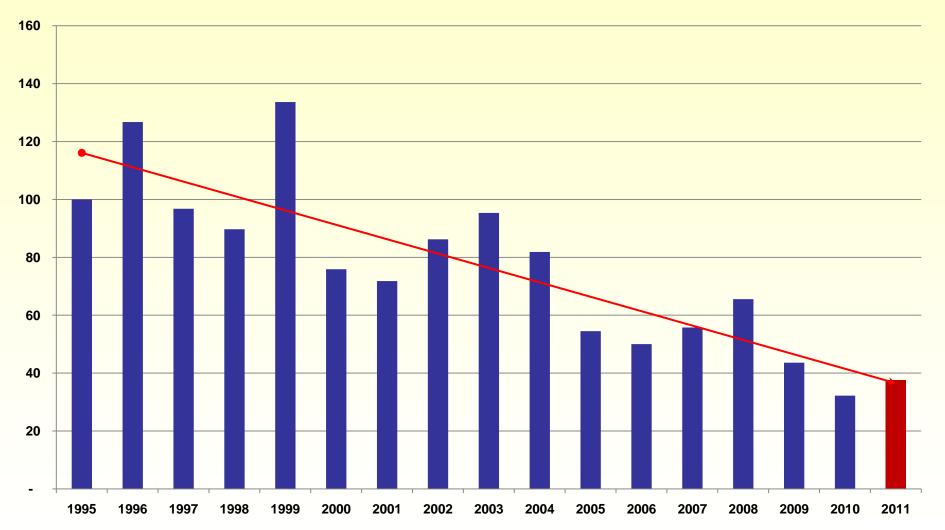
US Garlic – Supply Trends

- Stable supply and pricing in most years
- Reduced carry-in inventory into 2011 crop
- Wet CA weather unlikely to cause major underyields
- Price pressure from competing crops remains strong
- Higher oil ,fuel and input costs
- Chinese RMB appreciation and USD depreciation



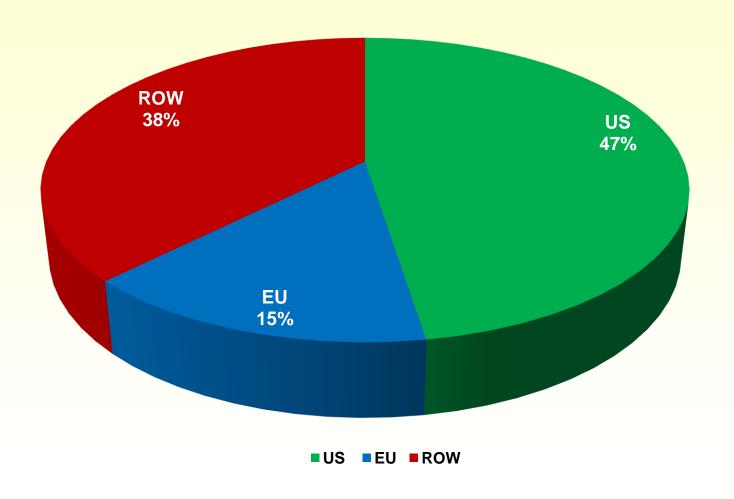
GODAB US Garlic Loads Inspected

Base 1995=100





Normalized Global Demand (Approx. 400 Mill. lbs.)





US Garlic - Demand Trends

- US garlic primarily preferred by customers desiring stable supply and pricing, consistent quality, traceability and proximity of material
- Heightened demand for food safety & traceability has increased demand
 - Imports tested regularly for sulfites, lead, heavy metals, adulterants
- Higher prices of Chinese product have increased favorability of "California grown" garlic

US Garlic – Outlook for 2011

- Market expected to be stable in 2011
- Increases in input and fuel costs and pricing pressure from wheat, corn and cotton will limit influence of any decline in Chinese prices
- Piece fractions could remain tight
- US garlic exports could potentially increase in select markets



Thank You

Q&A



